

Munters Wall Inlet (MWI)

Air Inlets

Through its direct correlation with animal health, ideal climate is a critical element in maximising yields, and minimising losses in animal husbandry. Ideal climate is primarily achieved through controlled fresh air entry and optimal air temperature.

Benefits

- Ensures an optimal flow of fresh air into the house, without exposing livestock to drafts
- · Quick user-friendly assembly without added parts
- Smart design and smooth surface finish ensure maximum hygiene
- Modular design ensures a perfect match between the size of inlets, house design and farmer needs
- Recessed curved door channels the air jet along the ceiling and avoids air escape out the sides
- · Suitable for quick high pressure washing
- Top quality durable PVC and PP materials, UV stabilized
- Air sealing gaskets at the top and sides to avoid air leakage in closed position


Munters Wall Inlet (MWI) brings fresh air into the house without exposing your animals to cold air drafts. The geometrical shape of MWI has been engineered to channel incoming fresh air along the ceiling, mixing it with the already present indoor air before it reaches the animals.

MWI has been designed to perfectly fit house walls in buildings of any size, thanks to three available widths, and two heights.

The framing system and curved door are manufactured from a combination of UV resistant PVC and PP materials offering maximum durability. MWI can be cleaned with a high pressure washer. For bio-security reasons, an integrated galvanized metal guard is provided, preventing unwanted entry into the house.



MWI front view



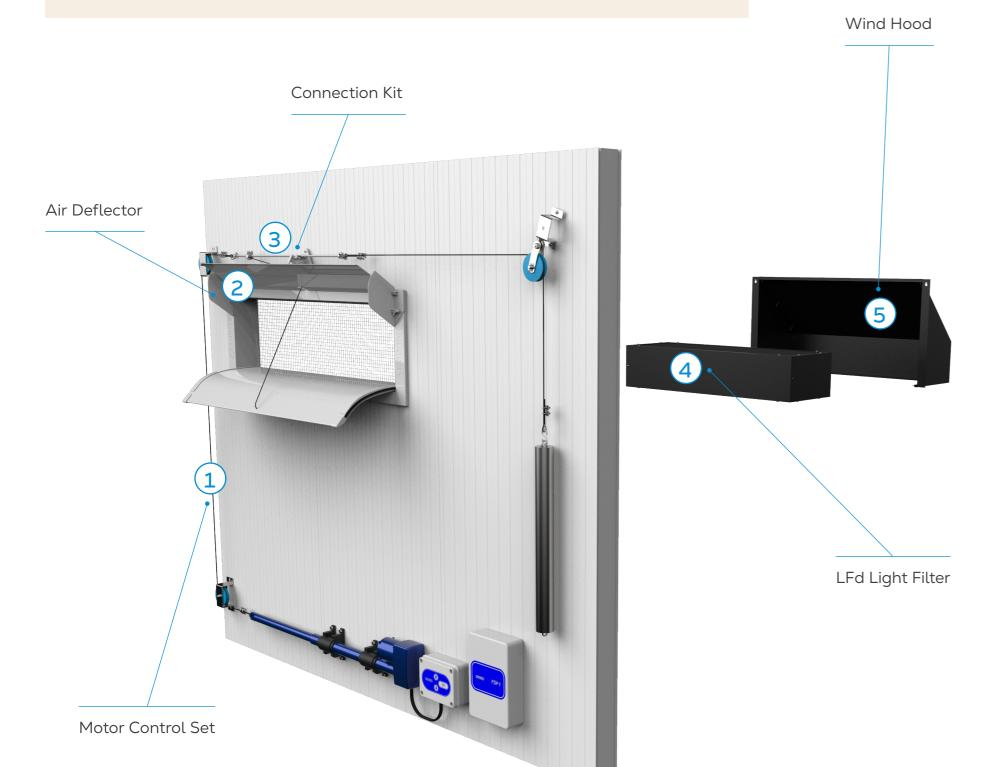
MWI side view

Munters Wall Inlet (MWI)

Air Inlets

Healthy animals make profitable farms.

Ventilation and comfortable climate conditions are a critical factor in animal welfare. Fresh air systems provide air exchange and air distribution are the main way to achieve optimal ventilation and indoor climate. Munters Wall Inlet (MWI) provides state-of-the-art air intake.

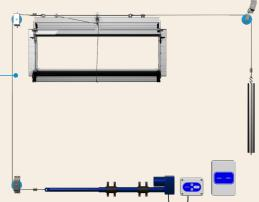


Available accessories



Motor Control Set

The Motor Control Set allows the optimal regulation of the air inlet system and includes linear actuator LR3000, motor control box SLRK, galvanized pull rods Ø 8 mm, universal pulleys and weight.





Air Deflector

In houses with roofs that have exposed beams, frames, or other obstructions crossing the path of the airflow, the Air Deflector achieves correct air distribution.





Connection Kit

The Connection Kit establishes the connection between the pull rod and fresh air inlet. The kit includes wall guide, cord and clamps for 8 mm pull rod. If used, the Connection Kit must be installed on all fresh air inlets in the house.





LFd Light Filter


The LFd, installed as a a wall-mounted cassette, ensures the maximum light dimming effect combined with optimal aerodynamics.
Light reduction factor 2.000.000: 1





Wind Hood (canopy)

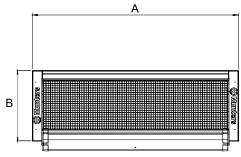
The Wind Hood is designed to protect the farm against rain/snow, and a certain amount of wind, as well as providing a light-dimming effect. The wind hood can be equipped with an additional light filter, ensuring maximum light dimming effect combined with optimal aerodynamics.

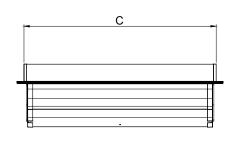


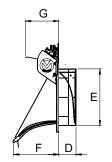
Munters Wall Inlet (MWI)

Air Inlets

Dimensions







	А	В	С	D	Е	F	G ¹
MWI 4413	1198 mm	410 mm	1118 mm	100 mm	330 mm	268 mm	194 mm
MWI 4408	1198 mm	289 mm	1118 mm	100 mm	210 mm	156 mm	194 mm
MWI 4113	1122 mm	410 mm	1041 mm	100 mm	330 mm	268 mm	194 mm
MWI 4108	1122 mm	289 mm	1041 mm	100 mm	210 mm	156 mm	194 mm
MWI 3413	944 mm	410 mm	864 mm	100 mm	330 mm	268 mm	194 mm
MWI 3408	944 mm	289 mm	864 mm	100 mm	210 mm	156 mm	194 mm

¹Air deflector: optional accessory

Technical specifications

		MWI 4413	MWI 4408	MWI 4113	MWI 4108	MWI 3413	MWI 3408
Airflow at 10 Pa	m³/h	3,597	2,277	3,316	2,175	2,742	1,770
Airflow at 20 Pa	m³/h	5,026	3,158	4,716	3,084	3,830	2,491
Airflow at 30 Pa	m³/h	6,155	3,867	5,721	3,724	4,671	3,082
Pull force	N	40	20	30	20	20	20
Stroke way	mm	470	290	470	290	470	290

Load capacity

		MWI 4413	MWI 4408	MWI 4113	MWI 4108	MWI 3413	MWI 3408
20' container	units	900	900	900	900	900	900
40' HC container	units	2160	2376	2160	2376	2160	2376
Box size	cm	112x38x37.5	112x30x37.5	104x38x37.5	104x30x37.5	88x38x37.5	88x30x37.5
Box weight	kg	44	37	41	35	36	31
Pallet size	cm	114x118x240	114x98x240	114x118x240	114x98x240	90x118x240	90x98x240
Pallet weight	kg	800	680	750	640	660	570
Air deflector ¹ box size	cm	112x38x12	112x38x12	104x38x12	104x38x12	88x38x12	88x38x12

¹Air deflector: optional accessory